
Around Buckland Monachorum

A circular walk of about 5.5 miles that starts at Long Ash Garden Centre passes through Buckland Monachorum out to Hatch Mill and then back passing an Iron age Hill Fort





Starting from the small car park opposite the entrance to Long Ash Garden Centre SX497694.....turn right and go through the gate next to the cattle grid and set off down the road but only for about 100m



Turn left through
the wide gate then
on through the
small gate behind to
go along a track
then...

through a bit of woodland..

...then out into a field through this gate.

Keep next to the hedge on your left all the way down the field and then when you reach a lane turn left



A couple of hundred meters up Uppaton
Lane turn right next to Uppaton Bungalow

Walk down the farm track that bends right and goes on down to a barn.

When you reach the barn fork right over the wooden stile and walk on down the edge of the field with the hedge on your left



Over a tall
wooden stile
with no dog
gate and then
stay on the well
used path over
or around a
stone stile
eventually
passing the
church on your
left.

When you reach the main street turn left...



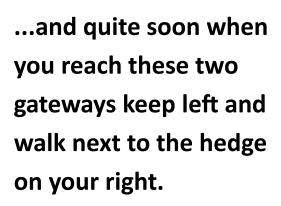


Go through the gate and cross over to the other

side of the farm track

..to stay on the resurfaced path.



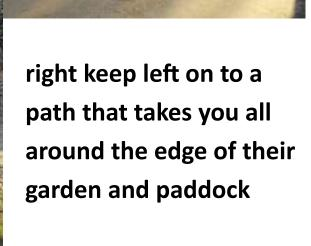




When the hedge stops keep going and turn right when you reach the road.

In less than 100m turn left up the driveway of a house called Rooksmoor.

When the drive bends







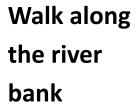
Keep going straight ahead keeping the building on your right

If the footpath becomes impassable there is an alternative permissive path through a bamboo thicket.



The footpath is a bit washed out but still walkable.

rmissive path





At the top of the hill turn left

...and when the road goes around a sharp right bend go straight ahead up a track









When the two track rejoin you will soon see on your right a ditch and wall which is the boundary of the Iron Age Hill Fort . Walk along the top of the down to a car park



Kesp right to-follow
The healge


Follow this hedge or at least keep it in view without going through any gates and taking the occasional short cut all the way back to your car at Long Ash.



Take another shortcut but keep the hedge in view

Hedge

When you reach a tarmac drive turn right still keeping the hedge in view.









If you fancy a cup of tea Long Ash Garden Centre has a café which is normally open to 4pm